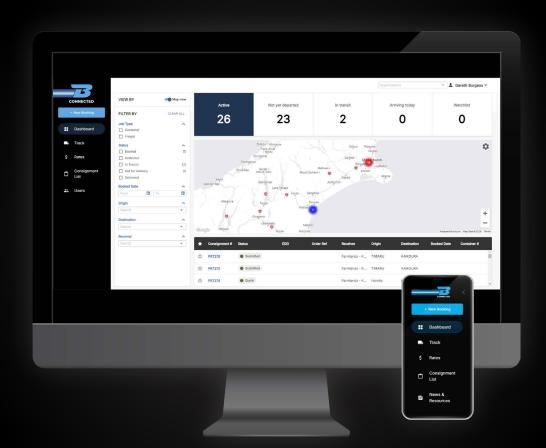


HOW TO GUIDE: Add a consignment to your watchlist





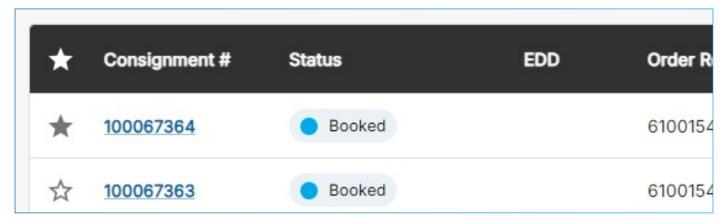
booths.co.nz

HOW TO ADD A CONSIGNMENT TO YOUR WATCHLIST

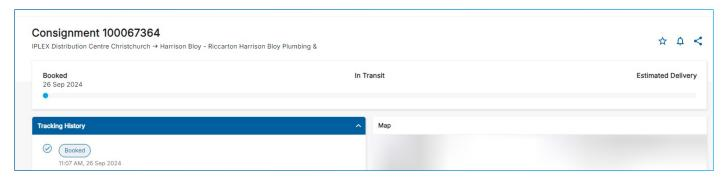
Your watchlist allows you to access and highlight orders that are urgent or require further attention quickly.

There are several ways to do this:

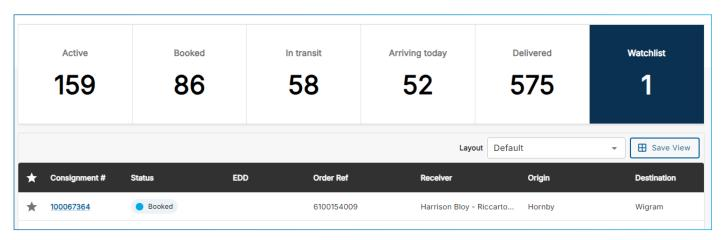
· When looking on the Dashboard at a top level you can quickly add to the watchlist by clicking the star.



- · This can also be completed in the same way as above on the consignment list page.
- · You can also complete this within an order by clicking the star at the top right-hand side of the page.



To view all your watchlist orders, go to your dashboard or consignment lists screens and click the 'Watchlist' box on the far right which will filter all your orders. Consignments will stay in your watchlist until they are unwatchlisted by you. Unwatchlist your orders when you are finished tracking them.



For more information, please visit www.booths.co.nz/bconnected, or scan the QR code below:



For any questions please contact us on: 0800 BOOTHS or customerservice@booths.co.nz

